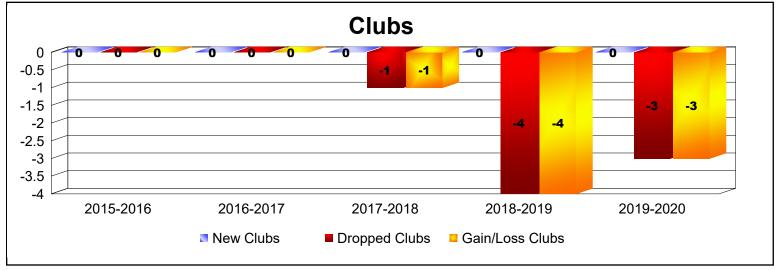
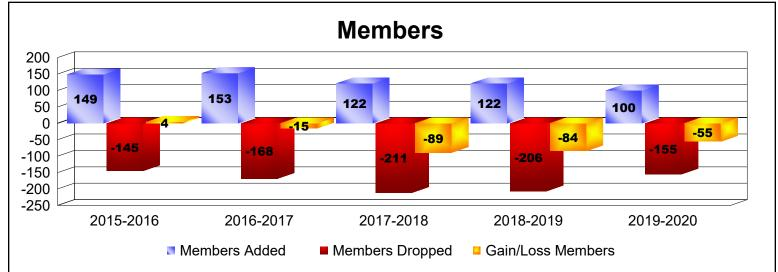
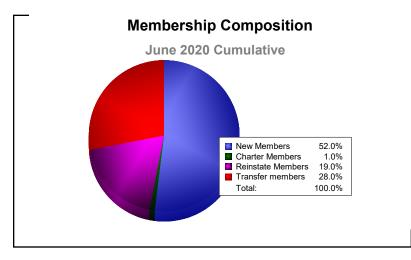
District 3 E

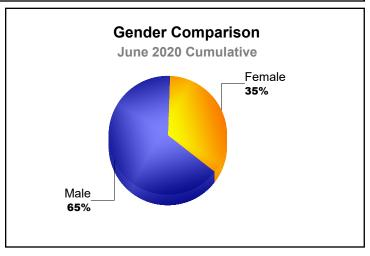
As of June 2020 Cumulative

Year	New Clubs	Dropped Clubs	Gain/ Loss Clubs	New Members	Charter Members	Reinstate Members	Transfer Members	Total Member Added	Total Members Dropped	Gain/ Loss Members
2015-2016	0	0	0	138	1	4	6	149	-145	4
2016-2017	0	0	0	141	0	3	9	153	-168	-15
2017-2018	0	-1	-1	114	2	4	2	122	-211	-89
2018-2019	0	-4	-4	100	0	9	13	122	-206	-84
2019-2020	0	-3	-3	52	1	19	28	100	-155	-55
Average	0	-2	-2	109	1	8	12	129	-177	-48









MBR0065 Page 1 of 1 7/7/2020 3:46:30AM